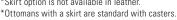


S DESIGN Grow Of





*Skirt option is not available in leather.









2-Turned leg

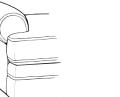


3-Tapered leg



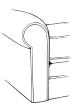


1 - Sock T-Cushion









5 - Sock Straight Cushion



6-Panel Straight Cushion



7 - Track Straight Cushion



*Loose Pillow Back options incur an additional charge.



1 - Semi-Attached



2 - Loose Pillow*





For pieces where a style code does not apply (such as arm styles on armless pieces), enter "0" in that position. For example, an Ottoman SKU (item #40) with a skirt would be written as 5100-40. Only the Base Style Code and the Item Number are needed because Arms and Backs do not apply in this case.

Standard Pillows

Style #13, 20" pillows with welt cord





5322-11 Mid-Size Sofa, Tapered Leg, Panel Arm with T-Cushion, Loose Pillow Back standard with one pair style #13, 20" pillows



5261-12 Conversation Sofa, Turned Leg, Panel Arm with Straight Cushion, Semi-Attached Back standard with one pair style #13, 20" pillows



5371-10 Leather Sofa, Tapered Leg, Track Arm with Straight Cushion, Semi-Attached Back



5311-31 Chair 1/2, Tapered Leg, Sock Arm with T-Cushion, Semi-Attached Back, standard with one style #13, 20" pillow



5212-43 Chaise*Turned Leg, Sock Arm with T-Cushion, Loose Pillow Back



5100-51 Angular Ottoman with Skirt (standard with casters)



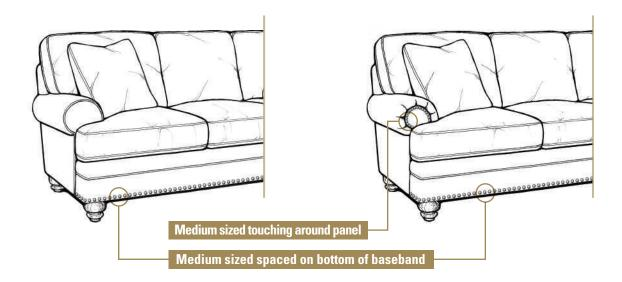
5301-64 LF Bump Chaise 5301-32 Corner Chair 5331-15 RAF Sofa Tapered Leg, Track Arm with T-Cushion, Semi-Attached Back Standard with two pair style #13, 20" pillows



5351-55 RAF End Wedge* Tapered Leg, Sock Arm with Straight Cushion, Semi-Attached Back Standard with two pair style #13, 20" pillows

NAILHEAD OPTIONS

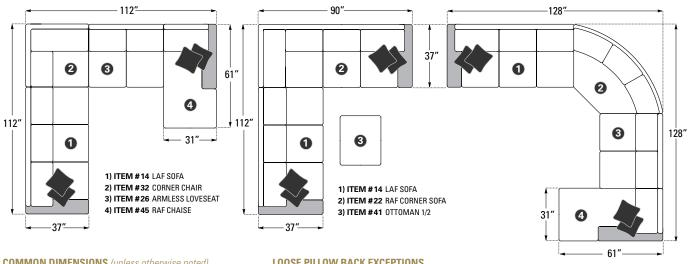
The 5000 series is not standard with nailhead, however it is an option. If nailhead is selected, it will be applied in the format shown below. Nailhead will be applied to the bottom of the baseband, as long as there is no skirt. It may be applied to the Panel Arm only, as the other arms cannot accept nailhead.



SAMPLE CONFIGURATIONS

SAMPLE CONFIGURATION DIMENSIONS REPRESENT PANEL AND SOCK ARMS WITH SEMI-ATTACHED BACKS

(SEE BELOW FOR EXCEPTIONS). Diagrams below are not to scale. All dimensions are approximate and subject to change without notice.



COMMON DIMENSIONS (unless otherwise noted)

OVERALL HEIGHT (see exceptions)	38"
OVERALL DEPTH (see exceptions)	37"
SEAT HEIGHT	20"
SEAT DEPTH (see exceptions)	21"
ARM HEIGHT	24"

See smithbrothersfurniture.com for more detailed dimensions for the Wedge (-53), End Wedge (-54/-55), and Conversation Sofa (-12).

NOTE

LOOSE PILLOW BACK EXCEPTIONS

Add 1" to overall depth and overall height for pieces with loose pillow backs. Seat depth does not change.

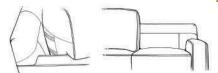
L/RAF CORNER SOFA OVERALL LENGTH	.91"
CORNER CHAIR OVERALL LENGTH	.38"
CONVERSATION SOFA LENGTH	.106"
WEDGE DIAGONAL LENGTH	.74"

- 1) ITEM #14 LAF SOFA
- 2) ITEM #53 WEDGE
- 3) ITEM #26 ARMLESS LOVESEAT
- 4) ITEM #45 RAF CHAISE

TRACK ARM EXCEPTIONS

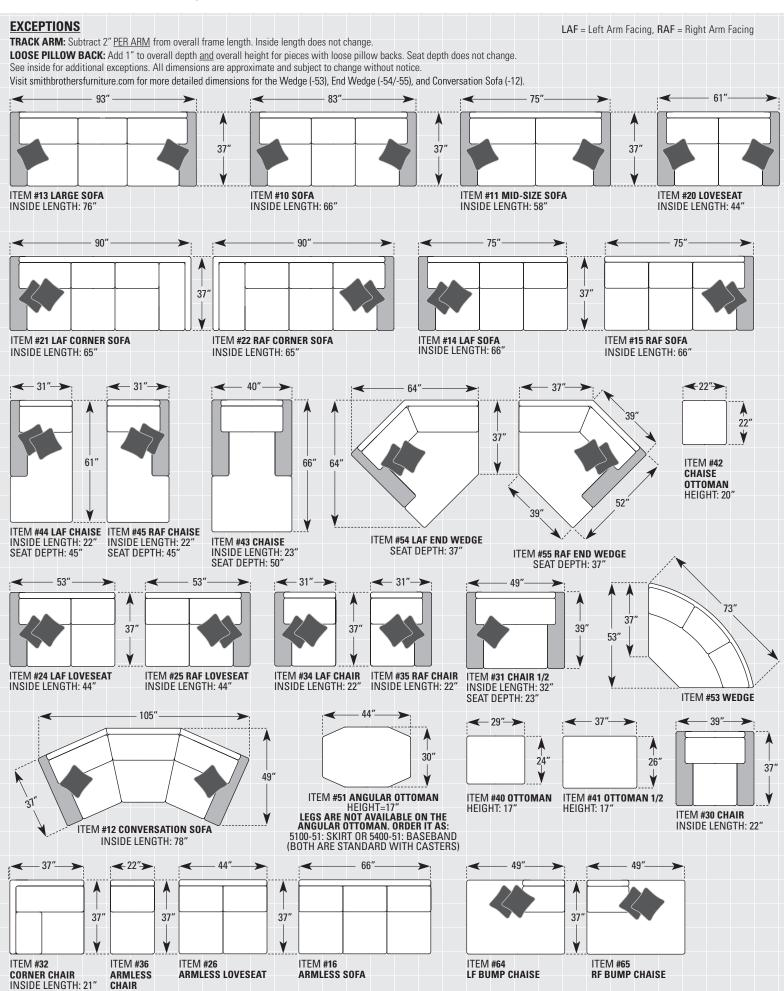
Subtract 2" PER ARM from overall frame length. Inside length does not change.

LEATHER LOOSE PILLOW BACKS



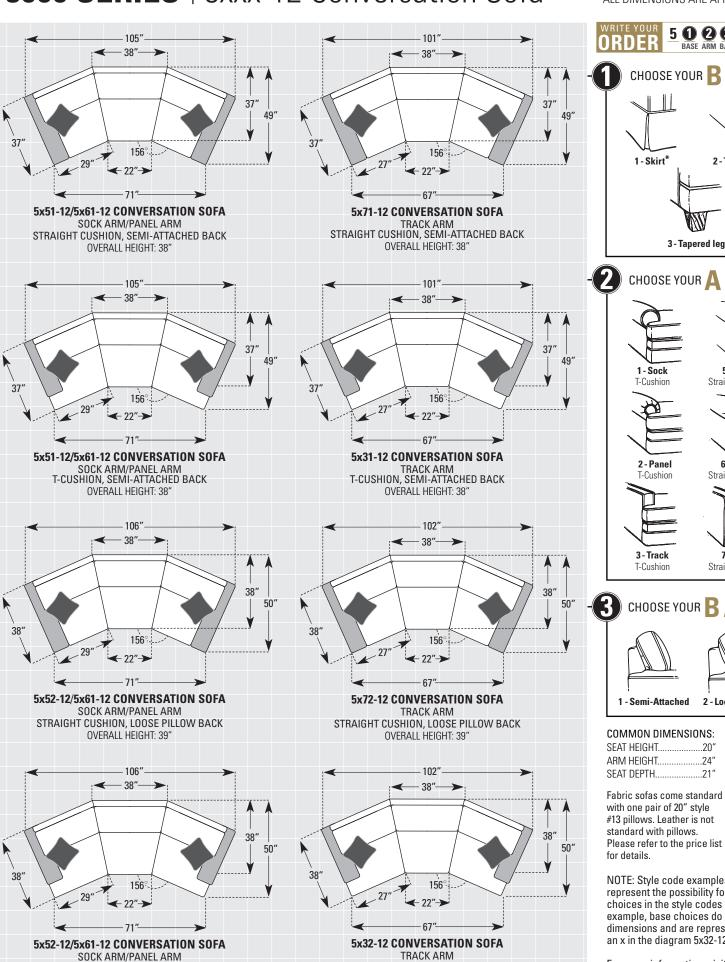


Leather loose pillow backs feature a versatile fastening system. This method keeps the back cushions in place, as leather has a tendency to be slippery, causing them to slide down over the seat cushion.



5000 SERIES | 5xxx-12 Conversation Sofa

WEB VERSION: DIAGRAMS ARE NOT TO SCALE ALL DIMENSIONS ARE APPROXIMATE



T-CUSHION, LOOSE PILLOW BACK

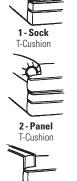
OVERALL HEIGHT: 39'

T-CUSHION, LOOSE PILLOW BACK

OVERALL HEIGHT: 39"

5 1 2 3 - ITEM# CHOOSE YOUR BASE 2 - Turned leg

CHOOSE YOUR 🛕





5-Sock

7 - Track Straight Cushion

CHOOSE YOUR BACK



2 - Loose Pillow*

COMMON DIMENSIONS:

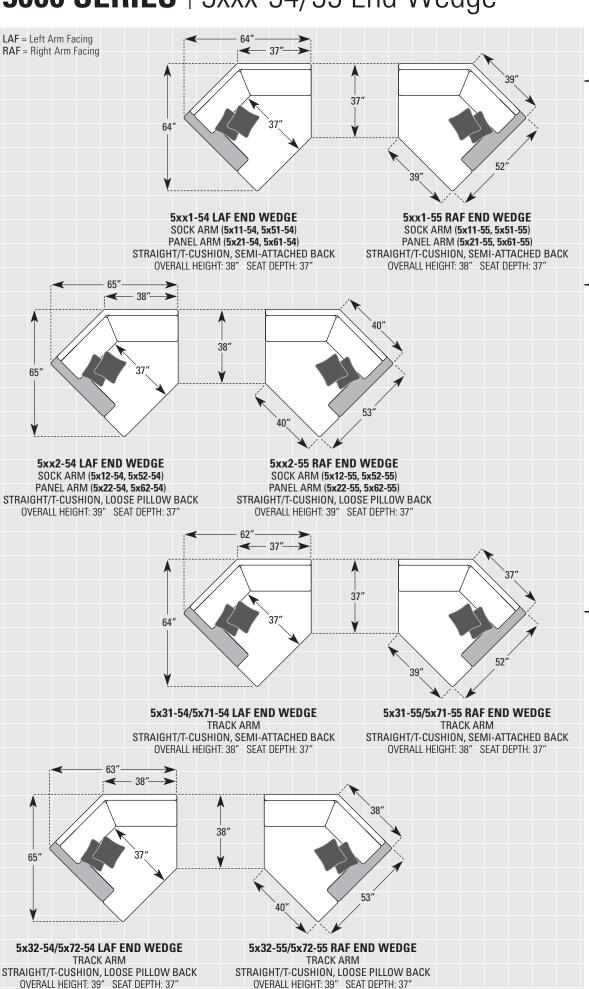
SEAT HEIGHT	20"
ARM HEIGHT	24"
SEAT DEPTH	21"

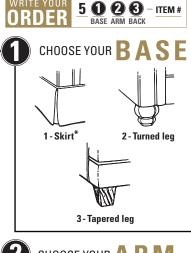
Fabric sofas come standard with one pair of 20" style #13 pillows. Leather is not standard with pillows. Please refer to the price list

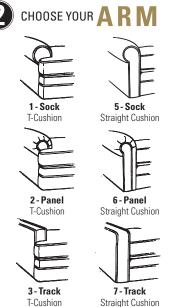


NOTE: Style code examples with an x represent the possibility for multiple choices in the style codes shown. For example, base choices do not affect dimensions and are represented with an x in the diagram 5x32-12.

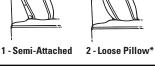
For more information, visit www.smithbrothersfurniture.com.



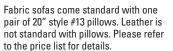






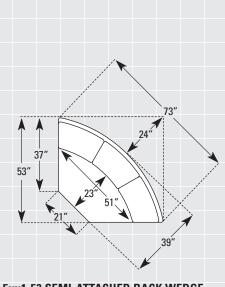


COMMON DIMEN	SIONS:	~
SEAT HEIGHT	20"	1
ARM HEIGHT	24"	r
SEAT DEPTH	21"	



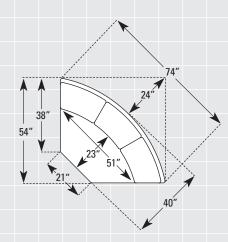
NOTE: Style code examples with an x represent the possibility for multiple choices in the style codes shown. For example, base choices do not affect dimensions and are represented with an x in the diagram 5x32-55. End wedges will always feature T-cushions, even when ordered with straight cushion arms.

For more information, visit www.smithbrothersfurniture.com.



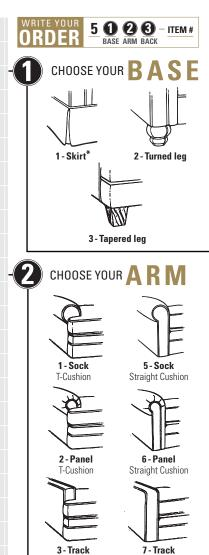
5xx1-53 SEMI-ATTACHED BACK WEDGE SOCK ARM (5x11-53, 5x51-53)

SOCK ARM (5x11-53, 5x51-53) PANEL ARM (5x21-53, 5x61-53) TRACK ARM (5x31-53, 5x71-53) STRAIGHT/T-CUSHION OVERALL HEIGHT: 38"



5xx2-53 LOOSE PILLOW BACK WEDGE

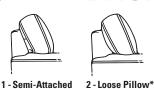
SOCK ARM (5x12-53, 5x52-53) PANEL ARM (5x22-53, 5x62-53) TRACK ARM (5x32-53, 5x72-53) STRAIGHT/T-CUSHION OVERALL HEIGHT: 39"



- CHOOSE YOUR BACK

Straight Cushion

T-Cushion



COMMON DIMENSIONS:

SEAT HEIGHT.....20"

Fabric sofas come standard with one pair of 20" style #13 pillows. Leather is not standard with pillows. Please refer to the price list for details.



NOTE: Style code examples with an x represent the possibility for multiple choices in the style codes shown. For example, base choices do not affect dimensions and are represented with an x in the diagram 5x32-53.

For more information, visit www.smithbrothersfurniture.com.